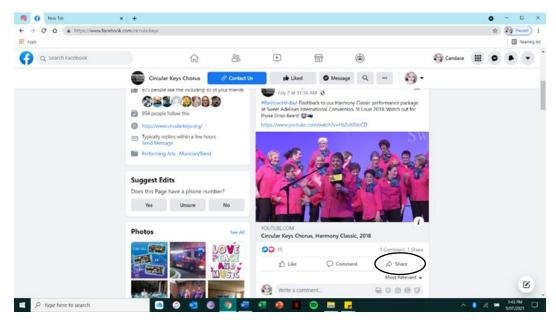


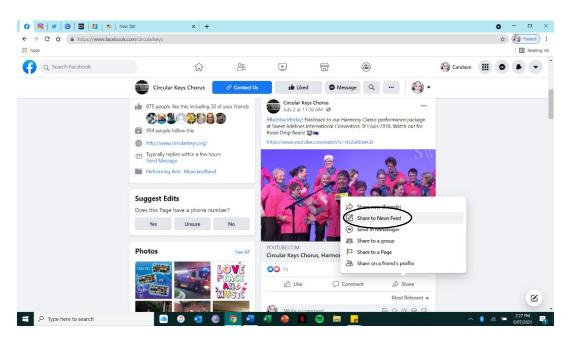
HOW TO PROMOTE CKC ON FACEBOOK 2021

You can share our CKC posts to your Facebook News Feed.

- 1. Go to the post that you would like to share.
- 2. Click on 'Share' on the bottom of the post.

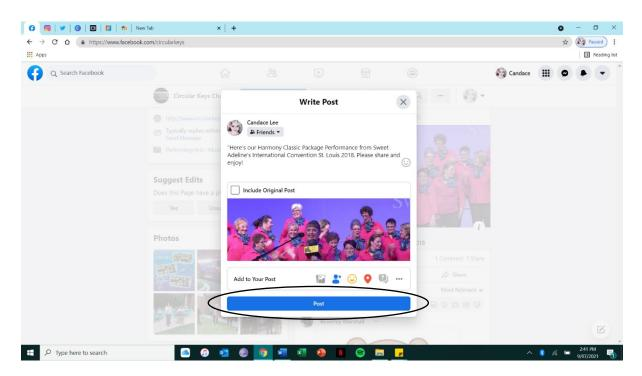


3. Click on 'Share to News Feed'.





4. A '**Write Post'** window will appear. Type in a caption – eg. "Here's our Harmony Classic Package Performance from Sweet Adeline's International Convention St. Louis 2018. Please share and enjoy!



5. Click on the blue '**Post**' button.

Our post will now appear in your News Feed and all your Facebook Friends will be able to view it.